

## **Cambridge International Examinations**

Cambridge International General Certificate of Secondary Education

CANDIDATE NAME		
CENTRE NUMBER	CANDIDATE NUMBER	
PHYSICS		0625/23
Paper 2 Core	Octo	ber/November 2014

Candidates answer on the Question Paper.

No Additional Materials are required.

## **READ THESE INSTRUCTIONS FIRST**

Write your Centre number, candidate number and name on all the work you hand in.

Write in dark blue or black pen.

You may use an HB pencil for any diagrams or graphs.

Do not use staples, paper clips, glue or correction fluid.

DO NOT WRITE IN ANY BARCODES.

Answer all questions.

Electronic calculators may be used.

You may lose marks if you do not show your working or if you do not use appropriate units.

Take the weight of 1 kg to be 10 N (i.e. acceleration of free fall =  $10 \,\text{m/s}^2$ ).

At the end of the examination, fasten all your work securely together.

The number of marks is given in brackets [ ] at the end of each question or part question.

The syllabus is approved for use in England, Wales and Northern Ireland as a Cambridge International Level 1/Level 2 Certificate.

CAMBRIDGE
International Examinations

This document consists of **19** printed pages and **1** blank page.

DC (LK/SW) 98699 © UCLES 2014

[Turn over

1 hour 15 minutes

1 A student hangs a spring vertically from a hook, as shown in Fig. 1.1.

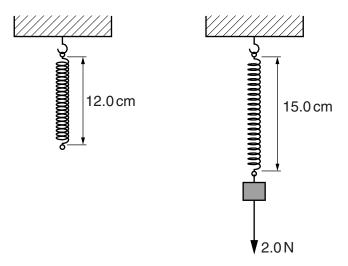


Fig. 1.1

(a)	Describe how the length of the spring can be measured accurately, after it has been hung from the hook.
	[3]
(b)	With no load, the spring is 12.0 cm long.
	With a load of 2.0 N on the end of the spring, its length is 15.0 cm.
	Calculate the extension of the spring.

extension = ...... cm [1]

(c) The load is attached to the spring and then released.

Fig. 1.2 represents the forces acting on the load just after it is released.

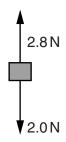


Fig. 1.2

Calculate the resultant force acting on the load and give its direction.

esultant force =	N
direction =	
	[2]

[Total: 6]

2 A steel object has **5 kg** stamped on its side, as shown in Fig. 2.1.




Fig. 2.1

(a)	Express 5.0 kg in grams.	5.0 kg = g	[1]
(h)	The density of the steel is 7.81 g/cm <sup>3</sup>		

Calculate the volume of the object.

volume =cm <sup>3</sup>	[3]
[Tota	al: 4]

(a)	Use words from the list below to complete the sentences about work and energy.
	initial acceleration
	distance moved
	force exerted
	potential energy
	time taken
	An object is dragged across a rough surface. In order to find the work done on the object, it is
	necessary to know the and the
	To calculate the power, it is also necessary to know the
(b)	A machine working in a factory actually uses more energy than is needed to do the task it is involved in.
	Suggest why this is so.
	[2]
	[Total: 5]

3

4 (a) Thermal energy is supplied to a certain substance at a constant rate. The temperature of the substance varies with time as shown in Fig. 4.1.

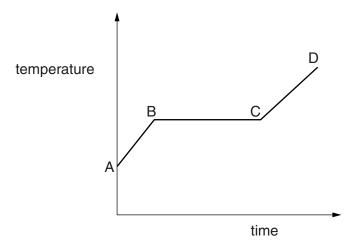


Fig. 4.1

At the temperature indicated by point A on Fig. 4.1, the substance is in the solid state.

State what is happening to the substance

(i)	in the region AB,
(ii)	in the region BC,
(iii)	in the region CD.
	[3]
Sug 0°C	ggest why ice at $0^{\circ}\text{C}$ is more effective for cooling a drink than the same mass of water at

© UCLES 2014 0625/23/O/N/14

(b)

(c)	Steam is pumped into cold water in a container.		
	(i)	State and explain what happens to the temperature of the water in the container.	
		statement	
		explanation	
			[2
	(ii)	State and explain what happens to the mass of water in the container.	
		statement	
		explanation	
			[2

[Total: 9]

**5** Fig. 5.1 shows a girl standing some distance away from a rock face. She has a flat piece of wood in each hand.

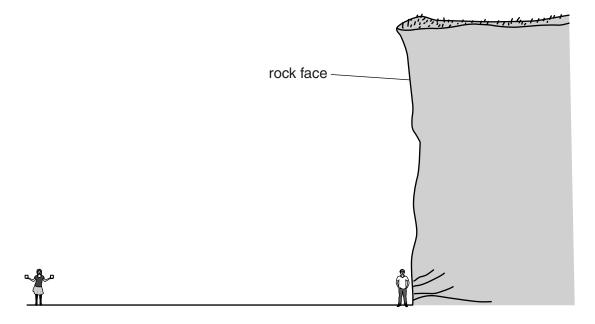


Fig. 5.1 (not to scale)

When the girl bangs the two pieces of wood together, they make a loud sound. A short time later she hears the sound again.

(a)	Why does she hear this second sound?		
		[1]	
(b)	The time interval between the two sounds is 1.8 s. Sound travels at 330 m/s in air.		
	Calculate the distance of the girl from the rock face.		
	distance = m	[0]	
	distance =	[3]	
(c)	A boy standing very close to the rock face only hears one sound.		
	How long after the girl makes the sound does he hear this sound?		
	time interval =s	[1]	

(u)	State two ways in which a sound wave is different from a light wave.		
	1		
	2[2]		
	[Total: 7]		

(a)	Des	escribe		
	(i)	how a dry cloth can be used to charge a plastic rod,		
	(ii)	how the rod may be tested to check that it is charged.		
	(,	The same of the sa		
		[2]		
(b)		dy has been riding in a car with plastic-covered seats. She gets out of the car. She touches door handle when her feet are on the ground. She experiences an electric shock.		
	Sug	gest why this happens.		
		[2]		
		[Total: 4]		

© UCLES 2014 0625/23/O/N/14

6

**7** Fig. 7.1 is a ray diagram representing the formation of an image by a converging lens.

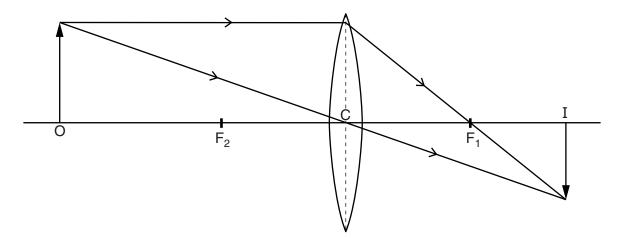


Fig. 7.1

 ${\sf F_1}$  and  ${\sf F_2}$  are the two principal focuses of the lens. The object is at O and its image is at I.

- (a) On Fig. 7.1,
  - (i) accurately mark the focal length of the lens and label it f,
  - (ii) from the top of the object, draw the path of the ray that passes through F<sub>2</sub>, until it reaches the image. [2]
- (b) Where would a screen need to be placed in order to see a focused image? Tick one box.

at F <sub>2</sub>	
at C	
at F <sub>1</sub>	
at I	

[1]

[2]

(c) The object is moved a small distance away from the lens.

State what this causes to happen to

(i) the position of the image,

.....

(ii) the size of the image.

[2]

[Total: 7]

8 The electric circuit in Fig. 8.1 contains a cell, two resistors and another component.

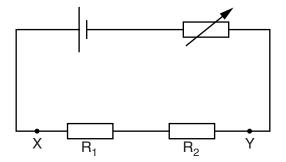


Fig. 8.1

(a)	(i)	Name the component that	is shown in Fig. 8.1 by the symbol	
	(ii)	What is the function of this	component in the circuit?	
				 [2]
(b)	(i)	What flows in the circuit in	order to create the current in the circuit? Tick one box.	
		charge		
		potential difference		
		power		
		resistance		
	(ii)	In which unit do we measu	re current?	
(c)	Res	sistor R has a resistance of	$8\Omega$ and resistor $R_2$ has a resistance of $12\Omega$ .	[2]
(0)		·	<del>-</del>	
	Cal	culate the combined resista	nce of R <sub>1</sub> and R <sub>2</sub> when arranged as in Fig. 8.1.	
			resistance = $\Omega$	[2]

(d)	R <sub>1</sub> and R <sub>2</sub> are removed from the circuit and then re-connected between X and Y, so that they
	have a different combined resistance.

(i)	In the space below,	draw the circuit	showing R₁ a	and R <sub>2</sub> connect	ed in this	different way
-----	---------------------	------------------	--------------	----------------------------	------------	---------------

[2	2]
What word is used to describe this different way of connecting $\rm R_1$ and $\rm R_2$ ?	
[1	]
[Total: 9	)]

**9** Fig. 9.1 shows a transformer used to allow lamps of different voltage ratings to be operated from a 240V mains supply.

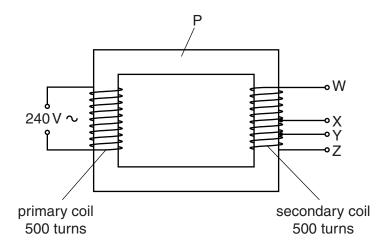


Fig. 9.1

The primary coil and the secondary coil both have 500 uniformly-wound turns.

Electrical connections to the secondary coil can be made at four places, W, X, Y and Z.

(a) The piece of metal P provides a magnetic link between the coils.

State

- (i) the name of this part of the transformer, .....
- (ii) the metal from which P is made. [2]
- (b) A lamp, designed to light at normal brightness with a 120V supply, lights normally when connected between W and X.

Calculate the number of turns between W and X.

number of turns = .....[3]

(C)	The lamp in (b) is connected between X and Y.	
	Describe and explain what happens to the lamp.	
(d)	State what would happen if the 120V lamp in <b>(b)</b> is connected between W and Z.	
	[-	Total: 91
	L'	· otal. oj

10 Fig. 10.1 is a simplified drawing of a tube for producing, deflecting and detecting cathode rays.

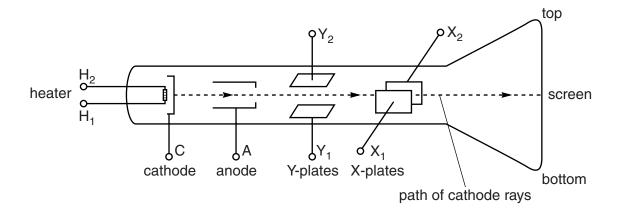


Fig. 10.1

The cathode rays are represented by the broken line in Fig. 10.1.

(a) Which particles make up cathode rays? .....[1] **(b)** How does the screen show the presence of cathode rays? .....[1] (c) Between which two of the labelled terminals should a potential difference be connected in order to make the cathode hot, (i) ..... and ...... [1] (ii) accelerate the cathode rays along the tube, ..... and ...... [1] deflect the cathode rays to the top of the screen. (iii) ..... and ...... [1] (d) In (c)(iii), which of the two terminals should be made (i) positive,.....

[Total: 6]

[1]

© UCLES 2014 0625/23/O/N/14

negative? .....

(ii)

**11** Fig. 11.1 represents the atomic structure of three neutral atoms.

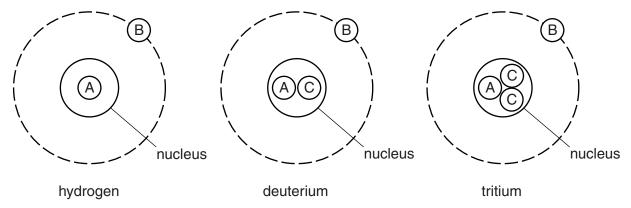


		Fig. 11.1	
(a)	Wh	at letter in Fig. 11.1 is used to represent	
	(i)	an electron,	
	(ii)	a proton,	
	(iii)	a neutron?	[2]
(b)	Sta	te the nucleon number of the tritium atom [	[1]
(c)		three atoms may be represented by the chemical symbol H. Hydrogen can be represented uclide notation as $^1_1\mathrm{H}$ .	∍d
	Wri	te down the nuclide notation for	
	(i)	deuterium,	
	(ii)	tritium	[2]

[Total: 5]

12 350 dice are made from small cubes of wood with one face painted blue, as shown in Fig. 12.1.

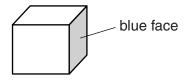


Fig. 12.1

Throwing large numbers of dice represents radioactive decay.

The 350 dice are thrown on a bench. All those dice that land with the blue face uppermost are removed. They are regarded as having "decayed".

The remaining dice are then thrown again, and the "blue-uppermost" dice are removed. This process is repeated until the number of dice remaining is quite small.

The table below shows the number of dice remaining after each throw.

throw	0	1	2	3	4	5	6	7	8	9	10	11	12	13	14
number of dice	350	289	237	201	168	138	115	94	79	67	59	50	41	39	35
remaining															

On Fig. 12.2, points have been plotted for some of the readings in the table.

- (a) On Fig. 12.2, plot the first five points and draw the best smooth curve for all the points. [3]
- (b) (i) Complete the sentence below.

(ii) Throwing dice obeys the same laws as radioactive decay.

From your graph in Fig. 12.2, find the "half-life" of dice, showing clearly on Fig. 12.2 how you obtained your answer.

"half-life" of dice = ...... throws [3]

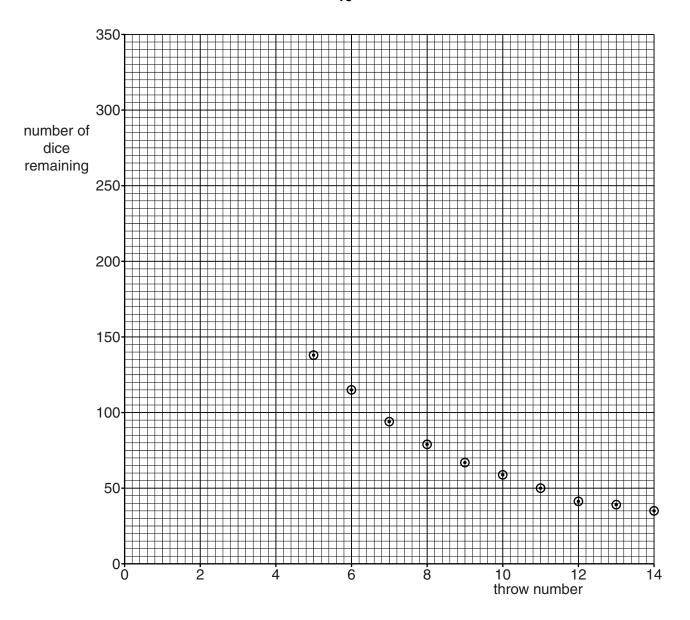


Fig. 12.2

(iii) The experiment is repeated with 800 dice.

1.	Suggest how many throws it takes to reduce the number of dice to 400.
2.	Explain your answer.
••••	

[Total: 9]

[2]

## **BLANK PAGE**

Permission to reproduce items where third-party owned material protected by copyright is included has been sought and cleared where possible. Every reasonable effort has been made by the publisher (UCLES) to trace copyright holders, but if any items requiring clearance have unwittingly been included, the publisher will be pleased to make amends at the earliest possible opportunity.

Cambridge International Examinations is part of the Cambridge Assessment Group. Cambridge Assessment is the brand name of University of Cambridge Local Examinations Syndicate (UCLES), which is itself a department of the University of Cambridge.